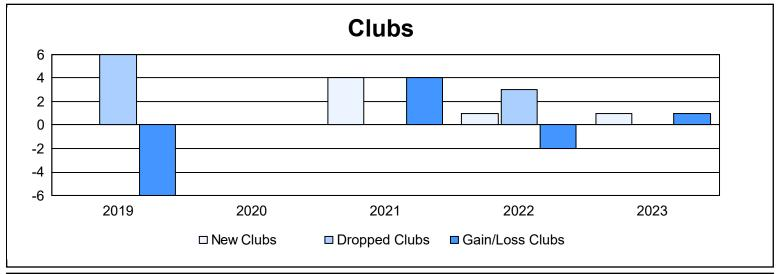
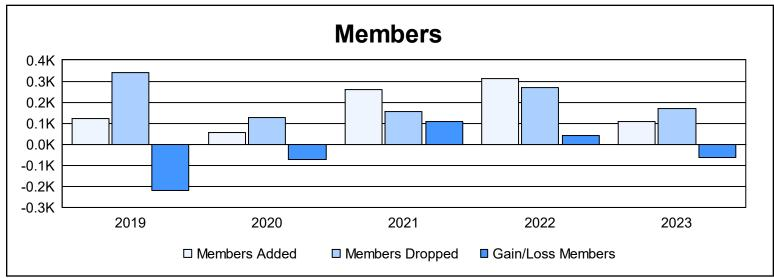
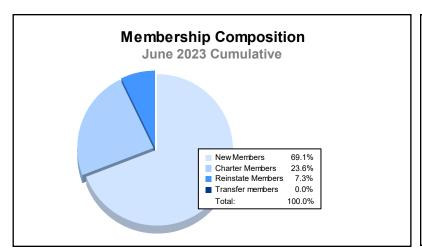
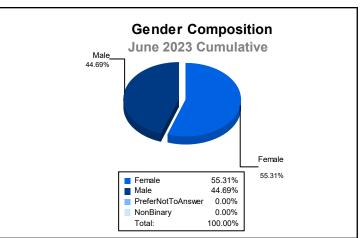
District F 1 As of June 2023 Cumulative

Year	New Clubs	Dropped Clubs	Gain/ Loss Clubs	New Members	Charter Members	Reinstate Members	Transfer Members	Total Member Added	Total Members Dropped	Gain/ Loss Members
2018-2019	0	6	-6	76	2	39	5	122	341	-219
2019-2020	0	0	0	44	0	7	3	54	128	-74
2020-2021	4	0	4	140	110	8	1	259	153	106
2021-2022	1	3	-2	208	29	57	17	311	268	43
2022-2023	1	0	1	76	26	8	0	110	171	-61
Average	1	2	-1	109	33	24	5	171	212	-41









MBR0065 Page 2 of 2 5/10/2024 0:27:11PM